

The foundation of "Safer Shorelines" is the result of an accident with Verena Heinz, a 20-year-old freediver. Verena was an ocean-loving, water-loving freediver who had a positive influence on countless people in her young years. Their senseless death is an opportunity to do everything possible to prevent accidents of this kind.

In addition to safety tips and the dissemination of rules of conduct in the field of water sports, "Safer Shorelines" also strives to make buoys the standard for the protection of coral reefs and for the marking of water sports routes. We are working to give legislators the urgency of water labeling and to create opportunities to implement them. With our commitment, we want to help promote safety for water sports of all kinds and to make the legal rules more transparent. Mindfulness and proper rule interpretation are part of this in order to enjoy the beauty and freedom in water sports. We hope that Verena's legacy will lead to the prevention of similarly pointless and, above all, avoidable accidents in the future and the saving of lives.

Goal


More safety for water sports of all kinds

Location

All countries that carry out water sports activities

How

Establishment of national organizations, best practice guides and training courses





OUR BRAND IDENTITY

TOPICS COVERED IN THIS MANUAL

- + 3 Our Brand Identity
- + 5 Logo Branding
- → 13 Brand Colors
- + 16 Typography
- + 19 Image Use
- → 21 Print and Media
- 25 Creative Logo Use
- <u> 33 Online</u>



Our Brand Identity

Dear Partner,

The use of the logo distinguishes you as a representative for more safety in water sports.

We are working to make SAFER SHORELINES a symbol of quality. The logo should not be missing from any of your publications and #safershorelines should always be part of your communication.







FOR YOUR PROGRAMS

You can use the brand book to produce materials for your program.



FOR PROMOTION

You can use the logo and other materials to promote SAFER SHORELINES and its work.



You can use the brand book to create distinguished courses around shoreline safety.



FOR PRESS

If you have the opportunity for SAFER SHORELINES to be mentioned by press, please include logos and brand guidelines to ensure good representation.





How to use the Logo

The SAFER SHORELINES Logo is the primary branding element. It cannot be altered in proportion, modified or outlined. In print, the minimum size of the SAFER SHORELINES Logo is defined as 40 mm in height.

COLOR:

In print and digital, the SAFER SHORELINES Logo may be applied only in the colors listed in this manual.

REGISTERED TRADEMARK:

The SAFER SHORELINES Logo is a logo with its own rights.

PROTECTIVE ZONE:

The protective zone around the Logo is defined as half the length of the Wordmark vertically and half the height of the Wordmark horizontally. No other graphic element, text, or edge shall interfere with this zone.

GUIDE:

The Logo always has to be shown with the globe and with the typography. The globe is allowed to be shown without words only for ppt. presentations in slides without a header. The SAFER lettering can be used in combination with water sports programs. Please refer to the guidelines listed in this manual.



Primary Logotype

The SAFER SHORELINES Brand logo is the primary logo and is the most visible element of our identity across all media.

It is your responsibility to ensure that the logo is being used correctly. On the following pages, you will find different versions to get the best results for your needs.

The logo may not be modified, altered, stylized or outlined.



BRAND LOGO IN COLOR



Primary Logotype

The SAFER SHORELINES Brand logo is the primary logo and is the most visible element of our identity across all media.

It is your responsibility to ensure that the logo is being used correctly. On the following pages, you will find different versions to get the best results for your needs.

The logo may not be modified, altered, stylized or outlined.



BRAND LOGO GREYSCALE



BRAND LOGO WHITE



Lettering

The SAFER Lettering logo can be used for water sport programs that apply the SAFER SHORELINES rules and guidelines such as, but not limited to, Stand Up Paddling, Fishing, Windsurfing, etc.

It is your responsibility to ensure that the logo is being used correctly. On the following pages, you will find different versions to get the best results for your needs.

The logo may not be modified, altered, stylized or outlined.

SAFER

LETTERING LOGO GREEN

SAFER

LETTERING LOGO BLACK



Lettering

Here are two examples of using the SAFER Lettering in combination with water sport programs.

SAFER SUP

LETTERING GREEN WITH WATERSPORT

SAFER FREDIVING

LETTERING BLACK WITH WATERSPORT



Globe Logo

The SAFER SHORELINES Globe logo can be used alone if the SAFER SHORELINES lettering is distracting when used in a presentation.

It is your responsibility to ensure that the logo is being used correctly. On the following pages, you will find different versions to get the best results for your needs.

The logo may not be modified, altered, stylized, or outlined.



GLOBE LOGO COLOR



Globe Logo

The SAFER SHORELINES Globe logo with brand name combines the brand name, colors and symbol, and can be used in various digital and print materials.

It is your responsibility to ensure that the logo is being used correctly. On the following pages, you will find different versions to get the best results for your needs.

The logo may not be modified, altered, stylized, or outlined.



GLOBE WITH NAME LOGO COLOR

BRAND COLORS

"The SAFER SHORELINES Trademark is our unique and corporate identifier"





When creating print or digital products related to SAFER SHORELINES, be sure to use the approved colors in this palette.

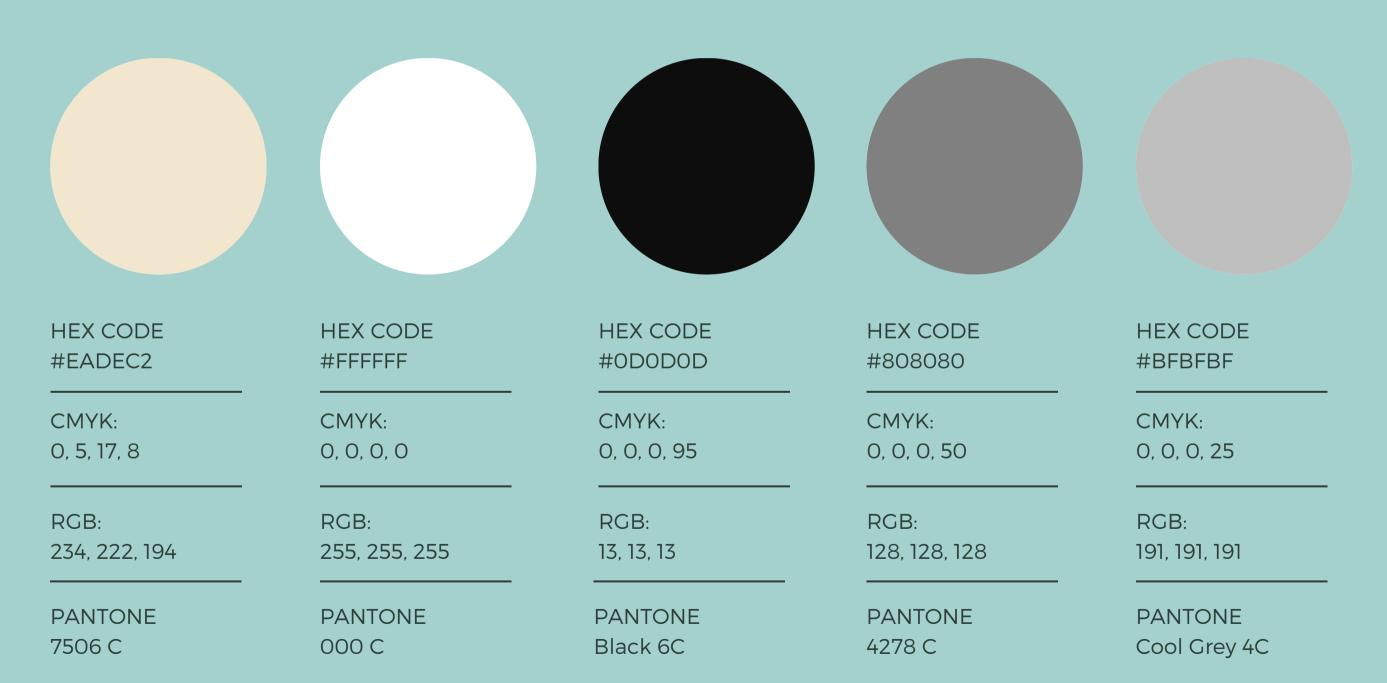
FOR DIGITAL AND PRINT





When creating print or digital products related to SAFER SHORELINES, be sure to use the approved colors in this palette.

FOR DIGITAL AND PRINT







Montserrat

Light

Regular

Medium

Bold

abcdefghijklmnopqrstuvwxyz

ABCDEFGHIJKLMNOPQRSTUVWXYZ

abcdefghijklmnopqrstuvwxyz

ABCDEFGHIJKLMNOPQRSTUVWXYZ

abcdefghijklmnopqrstuvwxyz

ABCDEFGHIJKLMNOPQRSTUVWXYZ

abcdefghijklmnopqrstuvwxyz

ABCDEFGHIJKLMNOPQRSTUVWXYZ

Typography

Headlines and Subtitles



Lucida Grande


Regular **Bold** abc defghijk Imnop qr stuvwxyz

ABCDEFGHIJKLMNOPQRSTUVWXYZ

abcdefghijklmnopqrstuvwxyz

ABCDEFGHIJKLMNOPQRSTUVWXYZ

Typography Main Text





Guide to Using Images







SAFER Photo Library

We are currently working on a stock library with photos that will soon be available. In the meantime, please contact office@safershorelines.com for any requests.

Please DO


If you are using any photos related to SAFER SHORELINES, please make sure that any persons seen in the photo have given their consent and signed a waiver. Photos should be released with the #safershorelines Hashtag and the photographer, if the photo does not come from our stock library.

Please DON'T

Photos used with regards to SAFER SHORELINES should not include any deterring footage such as that of accidents or catastrophies.

PRINT AND MEDIA

"The SAFER SHORELINES print files can be used to promote shoreline safety."





POSTER (A3)

SAFER SHORELINES POSTER IN A3 WITH THE MOST IMPORTANT RULES FOR ALL KIND OF WATERSPORTS TO ENSURE WATER SAFETY.

Download at:

www.safershorelines.com/druckdatenund-mediendatenbank



FOLLOW THE RULES



Check weather conditons



Understand your limits and possess the appropriate certification



Always have a buddy and respect your fellow watersports enthusiasts



Use the correct safety equipmen



areas & familiarize yourself with the local laws



Maintain a safe distance from swimmers and scuba divers



Evaluate wind wave and current continusly



All watercraft should drive slowly and with increased caution up to 300 meters from shore



Make sure conditions, entry & exit points including escape routes are safe



Enjoy and protect nature in and around the water

www.safershorelines.com

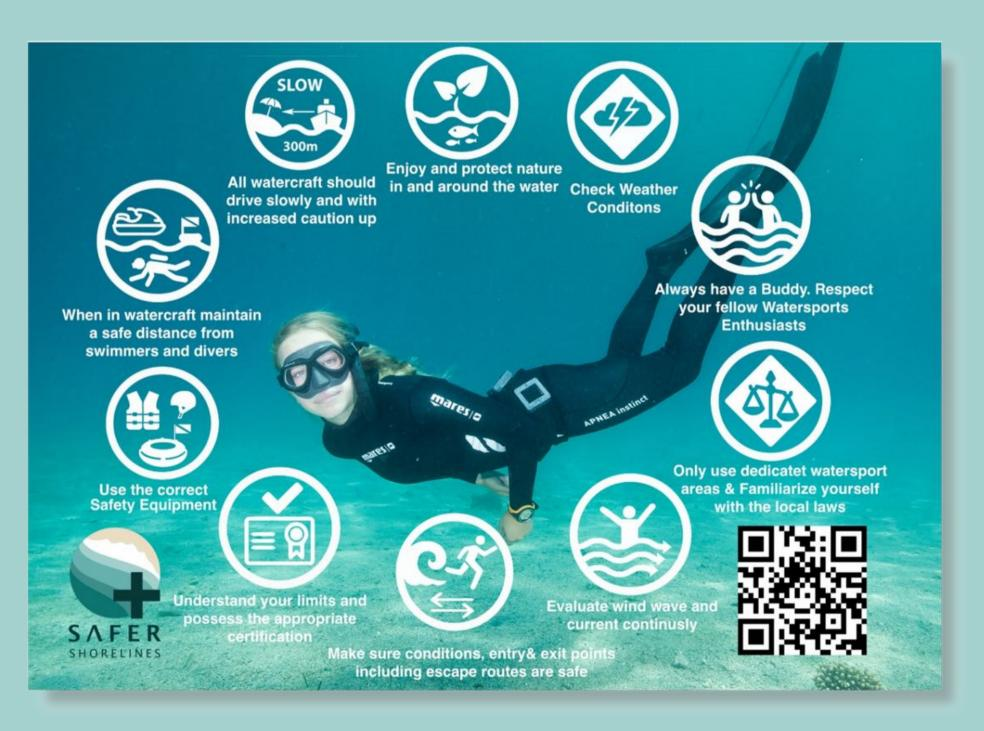






CARD (A5)

SAFER SHORELINES CARD IN A5 WITH THE MOST IMPORTANT RULES FOR ALL KIND OF WATERSPORTS TO ENSURE WATER SAFETY.





DOOR SIGN

THE PRO CENTER SIGNS ARE A VISIBLE INDICATOR FOR ALL INSTITUTIONS WORKING WITH SAFER SHORELINES.







A FEW CREATIVE WAYS

In order to bring attention to the work and goals of SAFER SHORELINES, we encourage creative logo use on different surfaces.

Here are some examples.














A FEW CREATIVE WAYS







A FEW CREATIVE WAYS







LOGO USES A FEW CREATIVE WAYS






FLAG (300 CM X 100 CM)

S A F E R SHORELINES

CORPORATE FLAGS MAXIMIZE LOGO AND BRAND EXPOSURE ON LIMITED SPACE. COLORS CANNOT BE CHANGED.











BANNER (100 CM X 70 CM)

CORPORATE BANNERS MAXIMIZE LOGO AND BRAND EXPOSURE ON LIMITED SPACE. COLORS CANNOT BE CHANGED.











WEBSITE

www.safershorelines.com

You can find all relevant information, downloads and news updates regarding SAFER SHORELINES on our website.

Feel free to share the website via the qr code.



QR CODE

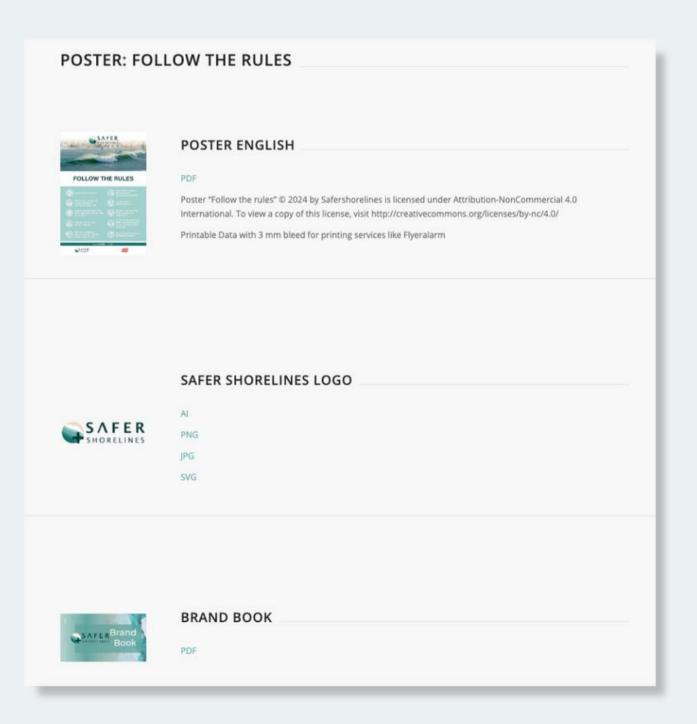


PRINT AND MEDIA

www.safershorelines.com/druck daten-und-mediendatenbank

On the SAFER SHORELINES print and media database you can download:

- The Poster
- The Logos
- The SEPA Form
- The Safety Folder





#safershorelines



WEBSITE

www.safershorelines.com



TIKTOK

www.tiktok.com/
safershorelines



INSTAGRAM

www.instagram.com/ safershorelines



YOUTUBE

www.youtube.com/ safershorelines



FACEBOOK

www.facebook.com/ safer.shorelines



LINKEDIN

www.linkedin.com/
safershorelines

